

Gender Pay Gap Report 2022





Contents

1. Introduction

2. About us

- Local government in Ireland
- Cavan County Council

3. Gender Pay Gap Reporting

- Gender Pay Gap Reporting 2022
- Who is included?
- What do we mean by the Gender Pay Gap?
- Mean and Median Gender Pay Gaps
- Quartiles
- Bonus and benefit-in kind
- Factors that can have an impact on the Gender Pay Gap

4. Our figures

- All employees
- Part-time employees
- Temporary employees

5. Other payments

- Benefit-in kind
- Bonus payments
- 6. How we are supporting gender equality

1. Introduction

I am delighted to introduce the 2022 Gender Pay Gap Report for Cavan County Council, the first such report to be commissioned by this local authority.

This report, which is being produced in co-ordination with the Local Government Management Agency, marks an important milestone for the local authority sector. The gender pay divide is an issue that demands greater attention in our society, and it is important that county councils provide local leadership in that regard.

Our team members are our most important resource, and it is of paramount importance that current and prospective staff know that this is an organisation which offers equality of opportunity, a place where all staff are valued and treated equitably.

I am proud to lead such a dedicated and vibrant workforce and equally proud that Cavan County Council is a place where everyone can enjoy the same opportunity for career development.

Through engaging in this process, Cavan County Council is committing to becoming an even more equitable, more inclusive, and more diverse workplace. As a local standard-bearer for service delivery, it is my hope that our participation in this process will encourage other employers in the region to explore how the gender pay divide affects their employees.

That business of reflection and development is an ongoing, fluid process and producing this report is a significant step in that regard, one which complements our other efforts at fostering an inclusive workforce such as our participation in the Willing Able Mentoring (WAM) initiative with Ahead Ireland.

Cavan County Council looks forward to interrogating and evaluating the data contained in this report and exploring how gender pay gap figures can help inform our future resourcing plans.

The sector-wide approach adopted by local government, in partnership with the LGMA, will provide invaluable data at a macro level, and we will work with our colleagues across the country to share best practice.

Local government is already a dynamic, vibrant sector, and I am confident that, as this process continues, working at Cavan County Council will continue to be an

exciting, accessible, equitable and rewarding careers for all of our employees into the future.

Tommy Ryan
Chief Executive
Cavan County Council

2. About us

Local government in Ireland

There are 31 local authorities and 3 regional assemblies in Ireland. Local authorities are the closest and most accessible form of government to citizens. They have responsibility for the delivery of a wide range of services in their local area, with a focus on making cities, towns, villages and the countryside attractive places in which to live, work and invest.

Local authority services make a significant contribution to the physical, cultural, social and environmental development of communities and include housing, planning, infrastructure, environmental protection and the provision of amenities and recreation and community infrastructure.

Local authorities play a key role in promoting social inclusion and quality of life and supporting economic development and enterprise at a local level. Local authorities take the lead role in shaping the strategic vision of the county or city. They also work in partnership with other state, public and private bodies in the delivery of critical infrastructure and shared services.

Local authorities deliver hundreds of services and implement policy across a range of areas including:

- Arts and culture
- Climate action
- Community services
- Economic development
- Environment
- Housing
- Libraries
- Parks and open spaces
- Planning
- Roads and transport
- Tourism

Local authority employees come from a wide range of backgrounds with diverse skill sets, qualifications and experience. Roles in the sector include:

- Accountants
- Administrators
- Apprenticeships
- Archaeologists
- Architects
- Archivists
- Conservation officers
- Engineers
- Fire services
- General service and tradespeople
- Graduates
- Health and Safety
- Information technology
- Library services
- Planners
- Senior management roles
- Technicians

Working for Cavan County Council gives our employees the opportunity to gain experience at the heart of local government and to make a real difference for County Cavan. Everything we do in Cavan County Council is geared towards making County Cavan a great place to live and work and our employees play a vital role in that ambition.

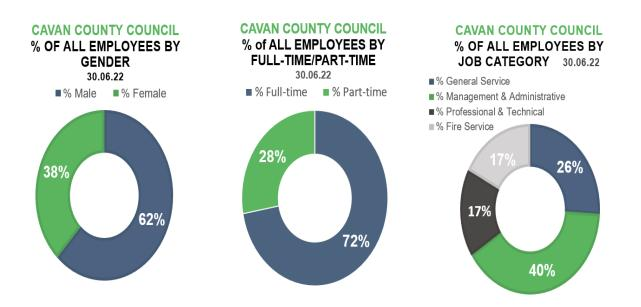
Cavan County Council

Cavan County Council leads and collaborates with all to drive and shape a better future for our County and it is a progressive, dynamic and innovative local authority in Ireland.

Cavan County Council employs over 500 employees across service divisions including housing and building, roads, transport and safety, water supply and sewerage, development management, environmental protection, recreation and amenity, agriculture and education and miscellaneous services.

A dynamic and ever evolving place to work with a stimulating and challenging work environment, Cavan County Council offers excellent career opportunities in a wide range of administrative, professional, creative, technical, and general services roles. Supported by continuous learning and development, a highly skilled workforce is central to delivering these objectives.

In the heart of the scenic lakelands, Cavan is located less than two hours' drive from Dublin, Belfast, and Galway and boasts an unrivalled quality of life.



Gender Pay Gap Reporting

Gender pay gap reporting 2022

The Gender Pay Gap Information Act, 2021 requires organisations with over 250 employees to report on their Gender Pay Gap. 2022 is the first year that organisations will have to report on their Gender Pay Gap.

Organisations are asked to select a 'snapshot' date in the month of June. The reporting period is the 12 month period immediately preceding and including the snapshot date, which for local authorities, the snapshot date is 30 June 2022. Organisations have six months to prepare their calculations, before reporting six months later during December 2022. The information must be published on the employer's website or in some other way that is accessible to all its employees and to the public.

Who is included?

All persons employed by the employer on the snapshot date, including employees not rostered to work on that date and employees on leave. The mean and median figures must also be given separately for part-time and temporary employees.

What do we mean by the gender pay gap?

The Gender Pay Gap calculates the percentage difference between the average earnings of males and females irrespective of their role.

The Gender Pay Gap is not the same as equal pay. Employment Equality legislation provides for equal pay for like work. All male and female employees in the local government sector are paid equally for work that is the same or similar or for work of equal value, therefore this report does not examine equal pay. Rates of pay within

the sector are agreed through national wage agreements negotiated regularly between employers and staff representatives. Most employees are paid according to an incremental salary scale and the salary ranges for various roles are available on the local government jobs website at www.localgovernmentjobs.ie

Mean and Median Gender Pay Gap

The Gender Pay Gap calculates the percentage difference between the average earnings of males and females irrespective of their role, using the following measures:

MEAN GENDER PAY GAP

This shows the % difference between the

average hourly rate of pay for males and average hourly rate of pay for females

(average male hourly rate) – (average female hourly rate) x 100 average male hourly rate

MEDIAN GENDER PAY GAP

This shows the % difference between the

median hourly rate of pay for males and median hourly rate of pay for females

(median of male hourly rates) – (median of female hourly rates) x 100 median of male hourly rates

The mean is the average. It is calculated by getting the difference between the average hourly rate of pay for males and the average hourly rate of pay for females (male hourly rate minus female hourly rate), expressed as a percentage of the male hourly rate. If this figure is negative, the average hourly rate of females is higher than the average hourly rate of males on the snapshot date. If this figure is positive, the

average hourly rate of males is higher than the average hourly rate of females on the snapshot date

The **median** is the figure that falls in the middle of a range where the salary of all relevant employees is listed, from the lowest to the highest. This can provide a more accurate representation of the 'typical' differences in pay.

It is useful to look at both the mean and median figures, as each one can tell us something different about the underlying factors affecting the pay gap.

For example, a small number of higher paid employees can impact the mean figure and if this is the case, the median figure may be more representative of difference between what a male and a female is paid.

If there is a significant difference between an organisation's mean and median pay gap, this may indicate that the data is impacted either by the presence of very low earners (making the mean lower than the median) or by a group of higher earners (making the mean higher than the median).

It is also important to remember that this report uses data on a snapshot date in June. Gender pay gaps can fluctuate from month to month and across quartile pay bands, depending on changes to headcount. However, headline figures will give a good indication of the differences between average earning between males and females.

Quartile Pay Bands

Dividing employees into four more-or-less equal groups (or quartiles) with pay graded from lowest to highest helps us to examine pay across different levels of the organisation.

Organisations must report on the percentage of employees who fall within the lower, lower middle, upper middle and upper quartile hourly pay bands.

In order to group employees into these Quartile Pay Bands, the organisation lists all employees from lowest to highest, based on their hourly rates. The employees are

Cavan County Council Gender Pay Gap Report 2022

then divided into four equal groups or Quartiles based on this - lower, lower middle, upper middle and upper. The employer then shows the proportion of male and female employees in each quartile as a percentage e.g. percentage of male employees in the lower quartile and percentage of female employees in the lower quartile (and so on).

Bonus and benefit-in-kind

Figures must also be provided for bonus payments or benefit-in-kind payments if these apply. Bonus payments do not apply within the local government sector. Benefit in Kind may arise in certain circumstances, e.g. where some professional fees are paid by the employer.

Factors that can have an impact on the gender pay gap

As mentioned, this report does not look at equal pay. Every employee, regardless of gender is paid equally for work that is the same or similar or for work of equal value. However, differences between what employees are paid can be impacted by a number of complex factors including:

- Occupational segregation some job categories or occupations may have traditionally attracted more females than males or vice versa.
- Working patterns full-time and part-time work. It may be that more females
 than males seek part-time work or career breaks and although this does not
 impact on their hourly rate of pay, it may impact on choices around career
 progression.
- Length of service incremental pay increases may mean that new joiners are paid less than more experienced employees.
- Time of year temporary or seasonal workers may be recruited for different roles which may attract a different rate of pay.
- Gender breakdown of senior roles at higher salaries a small number of higher paid employees can affect the average figures.
- Gender breakdown of lower paid roles a large number of lower paid employees can affect the average figures.

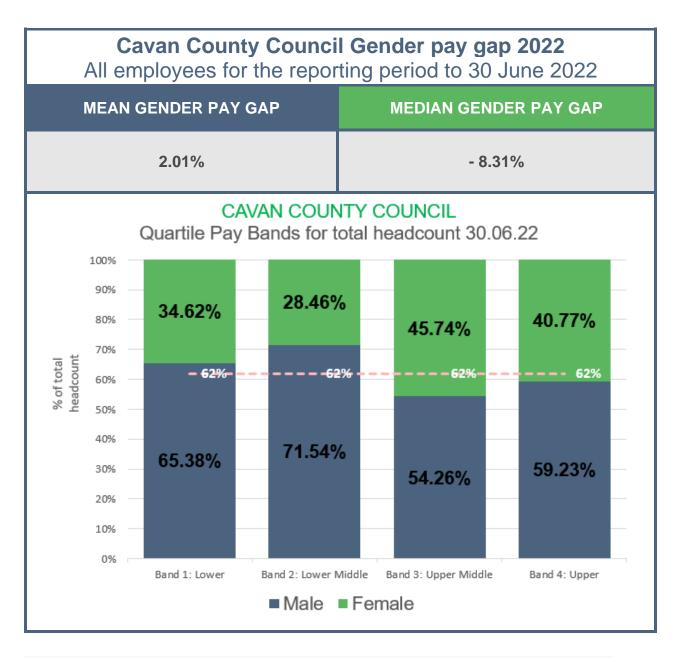
If an organisation reports a **positive gender pay gap**, it does not mean that females are paid less than males for doing the same job, but it does show that, on average, males occupy higher paid roles than females.

If an organisation reports a **negative gender pay gap**, it does not mean that males are paid less than females for doing the same job, but it does indicate that, on average, females occupy higher paid roles than males.

The larger the positive or negative pay gap is, the more marked the differences in hourly rates of pay will be and the more males or females proportionally working in either higher or lower paid roles within the organisation.

4. Our figures

Mean and Median Gender Pay Gap and Pay Band Quartiles— all employees



Note: 62% / 38% is the gender breakdown of all employees on 30 June 2022. This is show in the dotted line above.

The **Mean Gender Pay Gap** shows that on average, females are paid **2.01%** less than males. The **Median Gender Pay Gap** shows that the median rate of pay for females is **8.31%** higher than the median rate of pay for males.

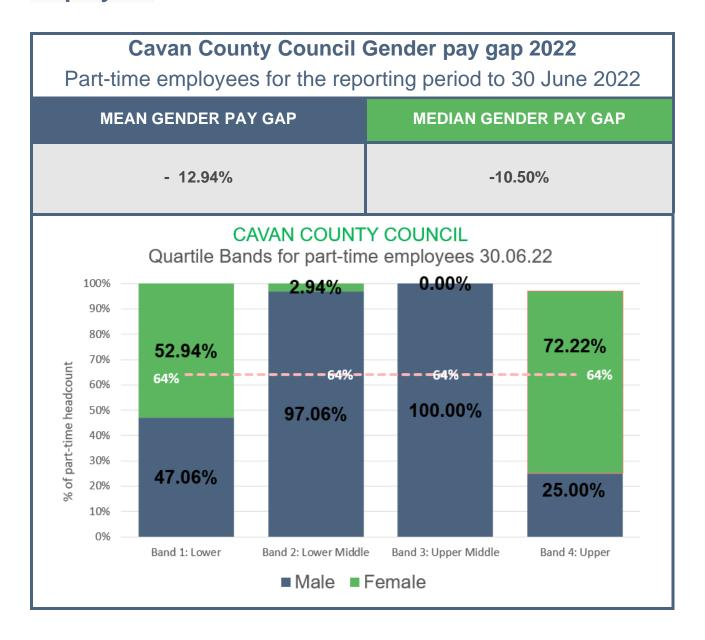
Looking at the distribution of employees across the four **Quartile Pay Bands** helps us examine pay at different levels of the organisation.

These Quartile Pay Bands show the distribution of male and female employees by Pay Band across the organisation. (The organisation lists all employees from lowest to highest, based on their hourly rates, then divides this into four equal Pay Bands or Quartiles - lower, lower middle, upper middle and upper. The employer then shows the proportion of male and female employees in each quartile).

The split for each of the 4 quartiles shown above is broadly in line with our workforce demographics of 60% male and 40% female. For there to be no Gender Pay Gap you would expect to see the workforce demographics reflected more closely in *each* quartile.

There is a higher proportion of males in Band 1, reflecting that there are proportionately more males at lower grades. There is also a slightly higher proportion of males in the Band 4, reflecting that there are proportionately more males in higher grades, however a 60%/40% gender breakdown in senior grades is to be welcomed and reflects progress on gender balance in senior roles. Both more males at lower grades and fewer females at higher grades can affect the mean and median pay gaps.

Mean and Median Gender Pay Gap – part-time employees

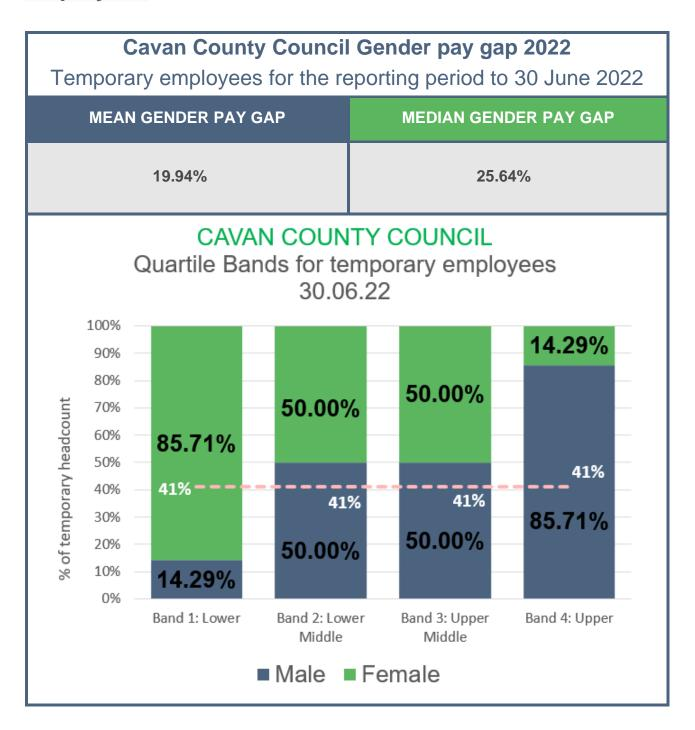


Approximately **28%** of all our employees on 30 June were working part-time. Of these, **64%** are male and **36%** are female.

Factors influencing the pattern of part-time employees across the organisation include a range of flexible work options for part-time work, which, while available to all employees, have a greater take-up in administrative and clerical job categories.

Another factor is job categories where part-time work is an occupational feature of the role, including the fire service and library service.

Mean and Median Gender Pay Gap – Temporary employees



On 30 June 2022, **5%** of our employees were employed on temporary contracts. Of these, the majority, **59%** are female and **41%** are male. These contracts include temporary clerical and administrative employees as well as graduates and temporary project leads.

5. Other Payments

Benefit in kind

On 30 June 2022 0.0% of male employees received a Benefit in Kind payment and 0.0% of females received a Benefit in Kind payment.

Bonus payment

Bonus payments do not feature as part of pay in the local government sector.

How we are supporting Gender Equality

In line with the Gender Pay Gap Information Act 2021, 2022 is the first year that Cavan County Council has reported on the gender pay gap, but equality, diversity and inclusion continues to be part of the way we work.

Fair and transparent recruitment practices

- As an equal opportunities employer, we work to promote a culture of equality and we strive to embrace genuine equality of opportunity through our recruitment and selection process which are open to all.
- We provide appropriate assistance and accommodation throughout our recruitment and selection process, including providing easily accessible interview facilities, agreeing an appropriately timed interview, and supplying or arranging appropriate equipment.
- All our interview boards are gender balanced and all interview boards receive training, including unconscious bias training, including newly introduced disability training as part of our participation in the WAM Programme.
- Recruitment websites highlight family friendly and flexible working options, and our job descriptions and job advertisements are gender neutral.
- We provide training and support, open to all employees to help them prepare for job applications and interviews.
- Employees are paid according to an incremental salary scale, and we offer strong career progression opportunities which are open to all employees.

Work life balance

 We offer a wide range of flexible working and leave options which are available to all employees, including carer's leave, career breaks, paid maternity and adoptive leave, paid paternity leave, parent's leave, parental leave, shorter working year schemes and work-sharing.

Blended working

- Blended working is now a part of our flexible working policies with flexible options to combine office and home/hub working.
- We provide access to the Cycle to Work Scheme to reduce commuting costs.

Learning and development

 We are committed to providing ongoing learning and development opportunities so that all employees can develop to their full potential. All employees are actively encouraged to pursue education opportunities through the Education Assistance Scheme, with study and examination leave also available.

Health and Wellbeing

 The health and wellbeing of all employees is paramount and a healthy worklife balance is important to us in. We offer a comprehensive employee occupational health and wellbeing programme including an Employee Assistance Programme, health screening, health and nutrition advice and wellbeing webinars etc.

Dignity at Work

We promote and support a culture of dignity, respect and equality. We have a
Dignity at Work Policy and all employees and managers have received
training and support in the implementation of the policy

Equality, Diversity and Inclusion

- Cavan County Council is continually developing as an employer of choice to attract, develop and promote an inclusive and diverse employee population.
- Cavan County Council continues to design and provide responsive services and customer care that meet the needs of an increasingly diverse customer base.
- Cavan County Council progressively embeds the Public Sector Duty in its current management, policy development and service delivery processes
- Human rights and equality statement has been incorporated into the Council's corporate plans and strategic plans

Public Sector Duty

- Cavan County Council progressively embeds the Public Sector Duty in its current management, policy development and service delivery processes.
- The Public Sector Duty is set out in Section 42 of the Irish Human Rights and Equality Commission Act, 2014. Section 42 requires a public body, in the performance of its functions, to have regard to the need to eliminate discrimination, promote equality of opportunity and treatment of its staff and the persons to whom it provides services and protect human rights of its members, staff and the persons to whom it provides services.
- Public bodies are required to set out in a manner that is accessible to the
 public in its strategic plan an assessment of the human rights and equality
 issues it believes to be relevant to its functions and purpose and the existing
 or proposed policies, plans and actions to address those issues. Furthermore,
 public bodies are required to report annually on developments and
 achievements in that regard in its annual report in a manner that is accessible
 to the public.
- Cavan County Council acknowledges the commonality of purpose stated in both the "Duty" and Gender Pay Gap reporting requirements and the publication of this report serves to underline and support the three-step approach advocated by the IHREC i.e., Assess, Address and Report.

Women in leadership

 Our Senior Management Team comprises the following gender balance 80%
 Male and 20% Female and we aim to work on developing Women in Leadership programmes.

Data collection and evidence-based policy development

 We welcome the opportunity to report on our gender pay gap and have worked collaboratively across the sector to provide a standard and consistent approach to reporting. We will work with the LGMA and our colleagues in other local authorities to share learnings and best practice.

